Results for the half year to 30 September 2018

8 November 2018



3i Infrastructure plc

37

Important information

The sole purpose of this information-only presentation ("Presentation") is to provide information on a non-reliance basis about 3i Infrastructure plc and its subsidiaries (together "3iN") and their holdings in 3iN's investment portfolio. This Presentation should not be taken as an offer of any kind or a recommendation to buy, sell or hold the shares of 3iN or any other securities. Nothing in this Presentation constitutes or is intended to constitute an offer, invitation or a commitment of any kind or a solicitation by 3iN or its investment manager 3i Investments plc ("3i") to provide services or to enter into any transaction, nor does it evidence an intention on the part of 3iN, 3i or their affiliates (together the "Companies") to make such an offer. The Presentation does not and is not intended to give rise to legally binding relations and shall not create any legally binding obligations (whether contractual, non-contractual or otherwise) on the part of the Companies or any other person.

Nothing in this Presentation constitutes or is intended to constitute financial or other advice and you should not act upon any information contained in the Presentation without first consulting a financial or other professional adviser.

No representation, warranty or undertaking is given by the Companies or by any other person in respect of the fairness, adequacy, accuracy or completeness of statements, information or opinions expressed in the Presentation and neither 3iN, 3i nor any other person takes responsibility for the consequences of reliance upon any such statement, information or opinion in, or any omissions from, the Presentation. The information contained in this Presentation has not been audited or verified. The Presentation may contain statements about the future, including certain statements about the future outlook for 3iN. Any projections or forecasts in this Presentation have been prepared by 3iN and 3i based on various assumptions concerning anticipated results (which assumptions may or may not prove to be correct) and are illustrative only. These are not guarantees of future performance and will not be updated. The actual results may be materially and adversely affected by economic or other circumstances and the analysis is based on certain assumptions with respect to significant factors that may prove not to be as assumed. Nothing contained herein shall constitute any representation or warranty as to future performance of 3iN securities, any financial instrument, credit, currency, rate or other market or economic measure and past performance is not necessarily indicative of future results.

To the fullest extent possible under English law, by accepting delivery of the Presentation, each recipient releases each of the Companies and each of their affiliates, advisers, directors, employees and agents in all circumstances from any liability whatsoever (other than fraud) howsoever arising from its use of the Presentation. In addition, no responsibility or liability or duty of care is or will be accepted by the Companies or their affiliates, advisers, directors, employees or agents for updating this Presentation (or any additional information), correcting any inaccuracies in it or providing any additional information to recipients.

The distribution of this Presentation in certain jurisdictions may be restricted by law. Persons into whose possession this Presentation comes are required to inform themselves about and to observe any such restrictions.

This Presentation is not an offer of securities of 3iN or any 3i entity for sale in the United States and securities may not be offered or sold in the United States absent registration under the U.S. Securities Act of 1933, as amended (the "Securities Act"), or an exemption from registration under the Securities Act. Any public offering of any such securities in the United States would be made by means of a prospectus that could be obtained from 3iN and 3i and which would contain detailed information about 3i Infrastructure plc, its management and its financial statements. 3iN is not currently making any public offering in the United States and no such prospectus has been issued. No public offering of any such securities in the United States is currently contemplated.

Presentations made to US investors are made only to 'qualified purchasers' (as that term is used for purposes of Section 3(c)(7) of the Investment Company Act of 1940, as amended (the '1940 Act')), and 'accredited investors' and 'qualified institutional buyers' (as defined under the Securities Act of 1933). As a result, by your continued attendance at today's presentation you represent that you act as investment manager for one or more accounts that are 'qualified purchasers', 'accredited investors' and 'qualified institutional buyers'. Moreover, you, on your own behalf and on behalf of your affiliates, agree that so long as 3iN is not registered under the 1940 Act, any securities of 3iN that are purchased will be purchased only for the accounts of 'qualified purchasers', 'accredited investors' and 'qualified institutional buyers'. You and your affiliates also agree that any securities of 3iN owned by any such accounts will be sold and/or transferred only in offshore secondary market transactions (e.g. through the London Stock Exchange) without the direct or indirect involvement of 3iN, its affiliates, agents or intermediaries.

This document has not been approved by a person authorised under the Financial Services & Markets Act 2000 ("FSMA") for the purposes of section 21 FSMA. This document has not been approved by the UK Financial Conduct Authority, the Jersey Financial Services Commission or other relevant regulatory body, nor by a person authorised under the Financial Services & Markets Act 2000. 3i is acting only for 3i Infrastructure plc and is not acting for any other person (a "third party"). 3i will not be responsible to a third party for providing the protections afforded to clients of 3i and will not be advising any third party on investing in 3i Infrastructure plc.

This disclaimer notice (and any non-contractual obligations arising out of or in connection with it) is governed by English law.

Richard Laing Chairman



Today's agenda

Introduction	Richard Laing	
Business review	Phil White	
Financial review	James Dawes	
Q&A	All	

HY19 results: another strong half year



Portfolio is performing well, driving growth in net asset value ahead of target

9.3%

Total return on opening NAV

226.4p

NAV per share

Strong growth in income and non-income cash

£132m

Total income and non-income cash

Commitment to invest in Tampnet, further diversifying the portfolio

€220m

New investment commitment

Maintained an efficient balance sheet

£125m

Cash balances

On track to deliver the FY19 dividend target, 10% higher than FY18

4.325p

Interim dividend per share

FY19 target dividend growth of 10%





^{1.} Annualised growth rate in ordinary dividends to FY18

Phil White

Managing Partner, Infrastructure 3i Investments plc

Actively managing the portfolio



 Syndicated 50% of the original investment in Attero, a European leader in waste treatment and processing

3i will manage and retain governance over the 50% of Attero we originally acquired

This has reduced our exposure to uncontracted power price risk and to the energy sector in general

Further diversifying the portfolio



• €220m commitment to invest in Tampnet

 Tampnet provides low latency, high bandwidth connectivity to offshore operations in the North Sea and the Gulf of Mexico

Sourced outside a formal auction process





Delivering strong performance across the portfolio


Infinis



Valorem



WIG



ESVAGT



TCR



Oystercatcher



3i Infrastructure plc

Cross London Trains



All 115 trains delivered into operation and performing well

Attractive pricing achieved on similar transactions

Reduced discount rate

Exploring a possible sale



Well positioned to deliver our objectives



Good portfolio with increased diversification



Large experienced team

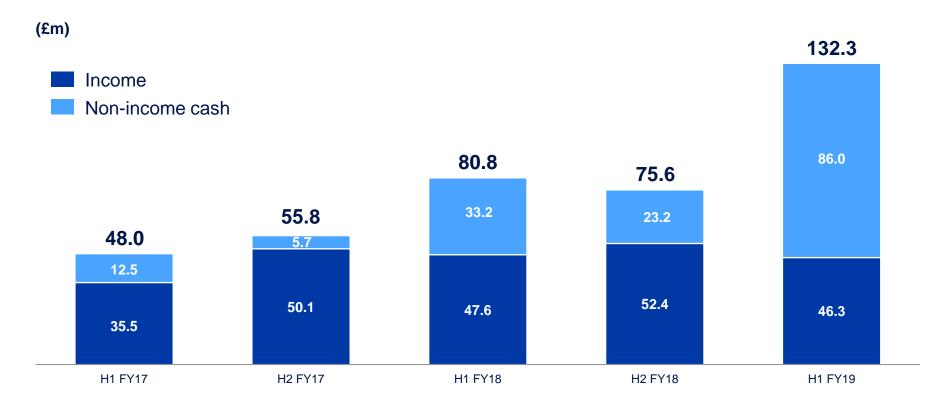


Interesting pipeline, mostly in Continental Europe

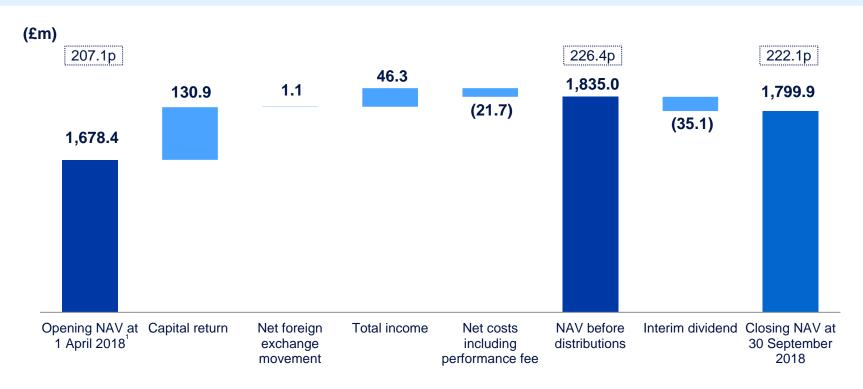
James Dawes

CFO, Infrastructure 3i Investments plc

Growth in total income and non-income cash



NAV progression to a new high HY19 growth driven by capital return



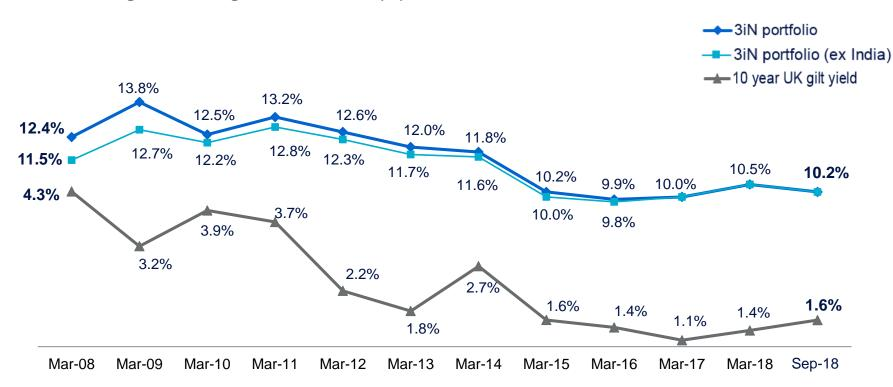
^{1.} Net of final dividend for the prior year of £31.8m



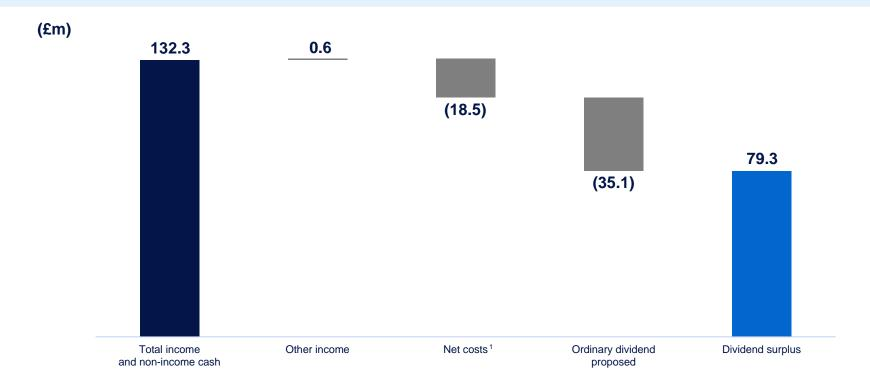
Discount rate movement

The weighted average discount rate has decreased to 10.2%

Portfolio weighted average discount rate (%)



Dividend fully covered



^{1.} Net costs excludes transaction fees payable, performance fee and non-portfolio foreign exchange

2018





Good level of funds available for future investment

(£m) 376.9 -Accordion 124.9 (196.0)(35.1) (106.2)Cash balance at 30 September Tampnet commitment Interim dividend of Net debt Net available

4.325p per share

Shareholder return



Half year share price performance




Total Shareholder Return

	3iN	FTSE 25
Half year	16.2%	6.1%
Since IPO (per annum)	12.7%	8.1%

Q&A

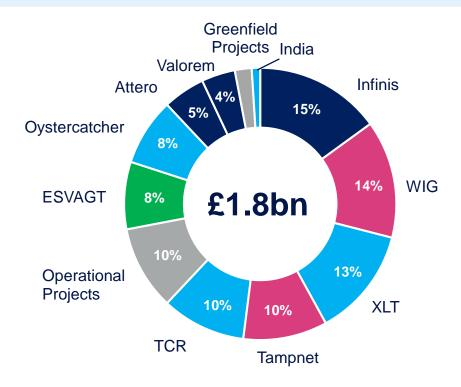
Appendix



Portfolio summary

3i Infrastructure plc 3i

30 September 2018



- Transportation / Logistics
- Utilities
- Communications
- Natural Resources / Energy

Portfolio summary

3i Infrastructure plc

37

30 September 2018 (£m)

Portfolio assets	Directors' valuation 31 March 2018	Investment in the period	Divestment in the period	Accrued income movement	Value movement	Foreign exchange translation	Directors' valuation 30 September 2018	Allocated foreign exchange hedging	Underlying portfolio income in the period	Asset total return in the period ²
Infinis	310.7	-	(45.7) ³	5.1	37.9	_	308.0	_	10.3	48.2
WIG	300.4	7.1	(42.7) ³		11.6	_	279.3	-	6.9	18.5
XLT	166.3	-	-	1.2	103.6	_	271.1	-	2.4	106.0
TCR	179.5	-	_	6.4	4.7	2.2	192.8	(1.9)	5.7	10.7
ESVAGT	149.1	8.1	-	4.4	(1.8)	3.3	163.1	(2.7)	8.5	7.3
Oystercatcher	181.3	-	_	-	(31.7)	5.3	154.9	(4.2)	4.0	(26.6)
Attero	-	88.4	(1.3)	0.2	6.0	1.0	94.3	(0.9)	0.7	6.8
Valorem	54.8	10.7	-	0.7	6.7	0.9	73.8	(0.8)	1.3	8.1
	1,342.1	114.3	(89.7)	20.9	137.0	12.7	1,537.3	(10.5)	39.8	179.0
Projects	167.0	29.7	(1.0) ³	2.4	(0.2)	0.3	198.2	(0.2)	6.7	6.6
3i India Infrastructure Fund	36.8	-	-	-	(5.9)	(1.2)	29.7	-	-	(7.1)
	203.8	29.7	(1.0)	2.4	(6.1)	(0.9)	227.9	(0.2)	6.7	(0.5)
Total portfolio	1,545.9	144.0	(90.7)	23.3	130.9	11.8	1,765.2	(10.7)	46.5	178.5
Adjustments related to unconsolidated subsidiaries ⁸	6.4	-	(0.3)	-	0.3		6.4	(0.4)	0.3	0.2
Reported in the consolidated financial statements	1,552.3	144.0	(91.0)	23.3	143.0	-	1,771.6	(11.1)	46.8	178.7

^{1.} The movement in accrued income comprises £10.7 million of movement in the period and £12.6 million in relation to the reclassification of the opening balance at 31 March 2018

^{2.} This comprises the aggregate of value movement, foreign exchange translation, allocated foreign exchange hedging and underlying portfolio income in the period

^{3.} Shareholder loan repaid

^{4.} Capitalised income5. Net of syndication

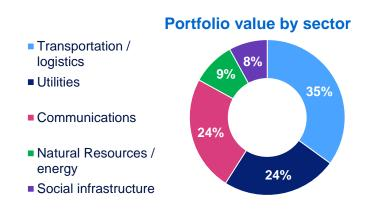
^{6.} Represents receipt of realised value gain on syndication

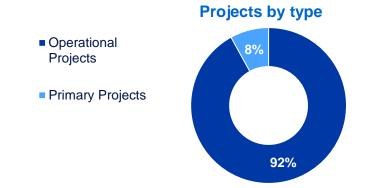
^{7.} Drawdown of commitment

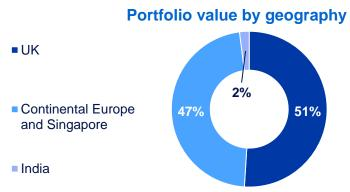
Income statement adjustments explained in the September results press release

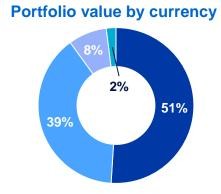
Portfolio breakdowns











Note: Includes investments commitments

GBP

EUR

DKK

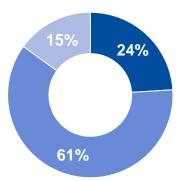
INR

Sensitivities to total return

Inflation linkage

Assets with revenues:

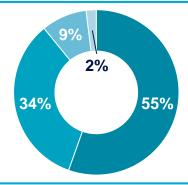
- Directly linked to UK inflation
- Partly linked to inflation
- Not linked to inflation



Sensitivity (for European assets only)	+1% point	-1% point
Change in inflation over underlying assumption for next 2 years	£34.0m	£(33.0)m

Foreign exchange

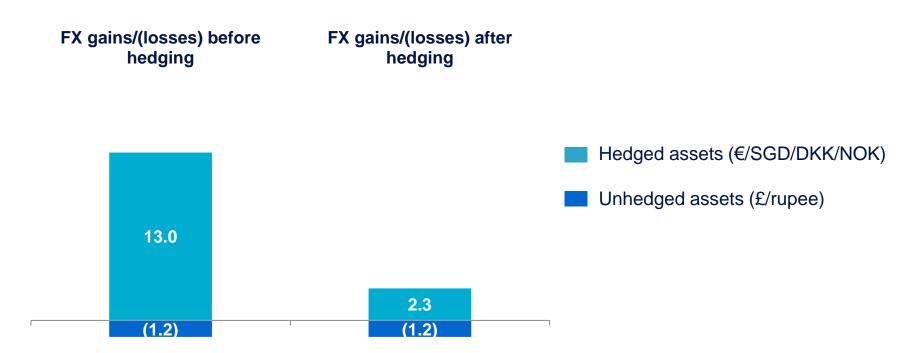
- Sterling
- Euro/SGD
- DKK
- INR



Sensitivity	+5%	-5%
Change in foreign exchange rate ¹	£4.7m	£(4.4)m



(£m)



The 3i Infrastructure European team

Strategy





50-strong experienced and well resourced team established in 2006



Note: Excludes assistants and graduates

Associate

Governance and fees effective 15 October 2018



Tax resident in the UK from the same date

Board of Directors	 Independent Chairman, four independent non-executive directors and one 3i Group appointed non-executive director Committed to observe requirements of the UK Corporate Governance Code Responsibilities include: overall supervision of 3i Investments plc as the investment manager monitoring of investments and divestments
Investment Manager	 Services provided by 3i Investments plc as the Company's investment manager include: origination, execution and realisation of investments providing valuations of the Company's investment on a half-yearly basis managing funding requirements and treasury management managing the portfolio providing support services in respect of the administration of the Company
Fees	 New tiered fee structure with effect from 1 April 2019 (fees for FY19 as per previous agreement with 3i): 1.4% p.a. in respect of the portion of the gross investment value of the Company's portfolio up to £1.25 billion; 1.3% p.a. above £1.25 billion up to £2.25 billion; and 1.2% above £2.25 billion one-off transaction fee of 1.2% of the acquisition price of each new Investment performance fee equal to 20% of the Company's total return in excess of 8%, payable in three equal annual instalments, with the 2nd and 3rd instalments only payable if the performance of the Company exceeds 8% in those years or is above the 8% hurdle over the three years on an annual basis

3i Infrastructure plc

